



2015
ANNUAL MEETING OF SHAREHOLDERS

FORWARD-LOOKING AND CAUTIONARY STATEMENTS

This Presentation on behalf of KP Tissue Inc. (the "Corporation" or "KPT") does not constitute or form part of any offer for sale or solicitation of any offer to buy or subscribe for any securities nor shall it or any part of it form the basis of or be relied on in connection with, or act as any inducement to enter into, any contract or commitment whatsoever.

The information contained in this Presentation does not purport to be all-inclusive. This Presentation is being supplied to you solely for your information and may not be reproduced, further distributed or published in whole or in part by any other person. Neither this Presentation nor any copy of it may be taken or transmitted into or distributed any other jurisdiction which prohibits the same except in compliance with applicable securities laws. Any failure to comply with this restriction may constitute a violation of securities law.

No representation or warranty, express or implied, is made or given by or on behalf of the Company or any of the directors, officers or employees of any such entities as to the accuracy, completeness or fairness of the information or opinions contained in this Presentation and no responsibility or liability is accepted by any person for such information or opinions. In furnishing this Presentation, the Company does not undertake or agree to any obligation to provide the attendees with access to any additional information or to update this Presentation or to correct any inaccuracies in, or omissions from, this Presentation that may become apparent. The information and opinions contained in this Presentation are provided as at the date of this Presentation. The contents of this Presentation are not to be construed as legal, financial or tax advice. Each person receiving this Presentation should contact his, her or its own legal adviser, independent financial adviser or tax adviser for legal, financial or tax advice.

Certain statements in this presentation about the Corporation and Kruger Products L.P. ("KPLP") as it relates to their current and future plans, expectations and intentions, results, levels of activity, performance, goals or achievements or any other future events or developments constitute forward-looking statements. The words "may", "will", "would", "should", "could", "expects", "plans", "intends", "trends", "indications", "anticipates", "believes", "estimates", "predicts", "likely" or "potential" or the negative or other variations of these words or other comparable words or phrases, are intended to identify forward-looking statements. The forward-looking information is based on certain key expectations and assumptions made by the Corporation or KPLP, including the continued growth of the U.S. private label market and the continued growth in sales of TAD products in the U.S., orders for the TAD machine's products, the amount and timing of distributions made by KPLP, and Kruger Inc.'s ("Kruger") cash requirements. The financial outlook that KPLP Management provides concerning the potential incremental Adjusted EBITDA generated by TAD products may be considered forward-looking information and is based on additional key expectations and assumptions, including but not limited to (i) limited incremental overhead relating to the operation of the TAD machine and distribution and sale of products, (ii) the TAD machine operating at near full capacity and products being sold at prices consistent with current market prices, adjusted for inflation, (iii) a cost of pulp and energy and a selling price of finished products based on recent prices, adjusted for inflation and (iv) a foreign exchange rate between the Canadian and U.S. dollars approximating current levels. The financial outlook provided in respect of Adjusted EBITDA for Q1 2016 may be considered forward-looking information and is based on additional key expectations and assumptions, including but not limited to (i) sales volumes consistent with management's expectations, (ii) a cost of pulp and energy based on recent prices, and (iii) a foreign exchange rate between the Canadian and U.S. dollars approximating current levels. The purpose of the outlook is to provide the reader with an indication of management's expectations, at the date of this conference call, regarding KPLP's future financial performance. Readers are cautioned that this information may not be appropriate for other purposes. Although the Corporation and KPLP believe that the expectations and assumptions on which such forward-looking information is based are reasonable, undue reliance should not be placed on the forward-looking information since no assurance can be given that such expectations and assumptions will prove to be correct.

Unless otherwise stated, references in this presentation to market shares or KPT's market leadership are based on Nielsen dollar market share data and management estimates.

AGENDA

- Opening Remarks
- Call Meeting to Order and Appoint Secretary and Scrutineers
- Notice of Meeting and Quorum
- Voting and Procedural Matters
- Presentation of 2015 Financial Statements and Auditors' Report
- Election of Directors
- Re-appointment of Auditors
- Termination of Formal Business
- Concluding Remarks
- Management Presentation
- Question Period



MARIO GOSSELIN

CHIEF EXECUTIVE OFFICER

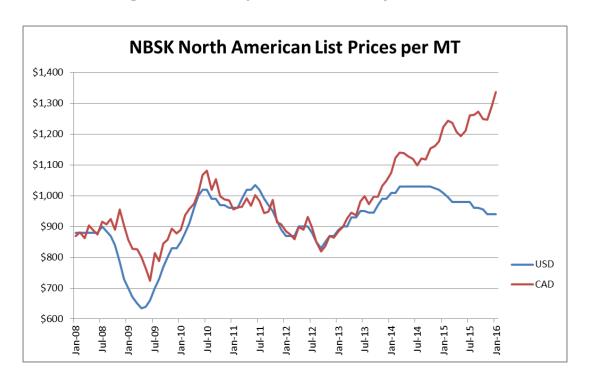
2015 HIGHLIGHTS



- Despite challenging year, achieved record revenue and increased Adjusted EBITDA
- Industry leader in the Canadian consumer tissue market
- TAD was a major contributor to results
- In the AFH segment, continued focus on optimizing operational synergies resulting from the Metro Paper acquisition
- Significantly increased CAPEX in projects that will improve profitability and manufacturing efficiencies

2015 HIGHLIGHTS

- Record revenue of \$1.14 billion
- Adjusted EBITDA increased by 3.9% to reach \$126.4 million
- Weaker Canadian dollar translated into approximately
 \$11 million of negative impact on Adjusted EBITDA in 2015



TAD PROJECT



- TAD Product Adjusted EBITDA contribution increased to \$45.3 million from \$26.9 million in 2014
- Results exceeded expectations due to increased sales volume, favourable foreign exchange and continued rampup in manufacturing efficiencies
- TAD Product outlook for Fiscal 2017 -\$60 million Adjusted EBITDA contribution

CANADA'S LEADING TISSUE COMPANY

- Canadian leader in Consumer and Away-from-Home segments
- Leading brands: Scotties, Cashmere,
 White Swan, Purex, SpongeTowels
- In 2015, once again, Cashmere was the best-selling bathroom tissue brand in Canada. In Western Canada, Purex was again the top brand







CANADA'S LEADING TISSUE COMPANY

	Bathroom Tissue	Facial Tissue	Paper Towels
Kruger Products	#1	#1	#2
	36.2%	32.7%	24.7%
IRVING	# 2	# 2	#3
	21.7%	18.8%	8.1%
P&G	#3	# 4	#1
	10.8%	2.0%	32.1%
Kimberly-Clark	# 4	#3	# 4
	5.0%	17.9%	3.3%

Source: Nielsen; dollar market share for the 52-week period ended January 9, 2016.

CANADA'S LEADING TISSUE COMPANY

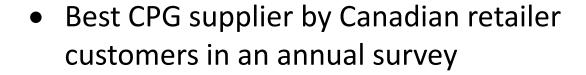
- Over the last two years, launched two branded TAD products:
 Cashmere UltraLuxe Bathroom
 Tissue and SpongeTowels
 UltraStrong
- Both products have been tremendously welcomed by retailers and consumers





AWARDS







Walmart Canada National Brand
 Vendor Partner of the Year



Metro Vendor of the Year



 Pratt Industries Environmental Impact Award

AWARDS





- 2015 GTA Top Employer Award
- White Cloud Ultra Soft 'n Thick
 Best All-Around Bathroom Tissue in U.S.
 by a leading consumer magazine
- SpongeTowels Ultra Strong
 Consumer Acceptance Award
 Retail Council of Canada
- SpongeTowels Ultra Strong Best New Product Award Retail Council of Canada

CANADIAN ACTIVITIES

- Major part of our revenues derived from sales in Canada
- Revenue increased by 1.7% to reach \$711.9 million
- Improvement largely due to the contribution of the Metro Paper acquisition completed in June 2014
- All costs in Canadian dollars have really affected our overall profitability





U.S. ACTIVITIES

- Revenue increased by 22.9%, reaching a total of \$389.2 million
- Sharp improvement mainly due to AFH and Consumer segments, combined with the benefits of foreign exchange
- Private label premium product market continues to offer solid growth potential
- White Cloud ranked #1 US Bathroom
 Tissue by leading consumer magazine





MARK HOLBROOK

CHIEF FINANCIAL OFFICER

FINANCIAL HIGHLIGHTS - FISCAL 2015

- Record revenue of \$1.14 billion
- Adjusted EBITDA grew to \$126.4 million
- Cash balance of \$25.5 million
- Net debt to EBITDA ratio of 3.2 times



FINANCIAL HIGHLIGHTS - Q1 2016



- Revenue increased 5.4% to \$279.7 million
- Adjusted EBITDA decreased by \$2.0 million to \$28.1 million
- Consumer revenue grew by 8.6% and reached \$228.2 million
 - Sales growth across all regions
 - Positive effect of foreign exchange
- Consumer Adjusted EBITDA decreased 7.6% to \$28.0 million, primarily due to F/X

FINANCIAL HIGHLIGHTS - Q1 2016

- Away-from-Home (AFH) segment revenue increased by 1% to \$49.1 million
 - Positive effect of foreign exchange on U.S. sales
- AFH Adjusted EBITDA for the quarter was \$(0.2) million compared to \$1 million in Q1 2015
- Total Company Adjusted EBITDA margin of 10.0%, down from 11.7% in Q1 2015

FINANCIAL HIGHLIGHTS - Q1 2016

- Q1 cash decreased to \$4 million, mainly due to debt reduction, seasonally higher working capital and increase in capital spending
- Net debt at the end of Q1 stood at \$417.5 million, up from \$410.6 million at the end of Q4 2015
- Net debt to latest 12-month EBITDA ratio at 3.4 times






MARIO GOSSELIN

CHIEF EXECUTIVE OFFICER

Program Results vs. Objectives



<u>Component</u>	<u>Objective</u>	<u>Actual</u>
Energy	-15%	- 5% 🔵
Emissions	-15%	-16%
Water	-15%	-18%
Packaging	- 5%	-13%
Logistics	+15%	+10%
Certified Fibre	100%	100%
FSC® Chain of Custod	Yes 🔵	
Certified Products	100+	144













CORPORATE SOCIAL RESPONSIBILITY

Contribution to a number of social causes and philanthropic activities:

- Canadian Breast Cancer Foundation
- Ronald MacDonald House Charities
- Friends of We Care
- Children's Miracle Network
- Scotties Tournament of Hearts





LOOKING AHEAD



- Maintain market share leadership in Canadian consumer segment
- Commodity prices expected to remain high and Canadian dollar to remain weak
- Price increases to Canadian retailers will take effect later in Q2 2016 and should contribute fully to Q3 results
- Continue to leverage our TAD product manufacturing capacity to take advantage of growth opportunities in the U.S. premium private label market

LOOKING AHEAD



- Benefits from new production line projects in AFH segment to start in second half of 2016
- Focus on high-return CAPEX projects aimed at improving profitability and manufacturing efficiencies
- Expect 2016 CAPEX to be in the range of \$65 million to \$85 million. Benefits to start in Fiscal 2017







